# For Inquiries, Please contact:

Security Shop

Vladimira Popovica 6/6/A606

11070 Novi Beograd, Serbia

Tell: +381 11 318 68 68

office@securityshop.rs

Imported/Distributed by Security Shop doo license of Blaupunkt www.blaupunkt.com Made in China



# User Manual

Wireless Siren With Sound and Flash Light BP-WISIR01-868

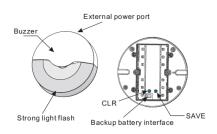


# Enjoy it.

Page 01 Page 02

#### 1. Introduction

BP-WISIR01-868 wireless siren with sound and flash light is the alarm equipment has compatibility, it forms its power supply by the adaptor self-taking and the stand by battery; communicate with the wireless control panel in the form of wireless. It can be used in the alarm system realize the alarm function by sound and flash light, and it also can realize the function of alarm and disalarm answer. This siren has the tamper function, it also can be used together with control panel, magnetic switch, emergency bottom and so on, to fealize the function of wireless prolong. At the same time, it has the function of high sound for frightening. With beautiful out look and high sound, it fit for to be installed in porch, window, and also good for family, office and market using.



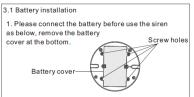
### 2. Technical parameter

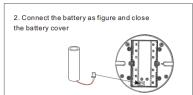
External power supply: DC5V/1A( output cuttent ≥500m A) Internal power supply: 3.7V / 2000mA rechargeable lithium battery Standby current: ≤35mA (without connect the backup battery) Alarm current: ≤350mA (without connect the backup battery)

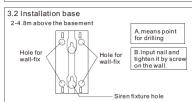
Frequency: 433MHz/868MHz (optional)

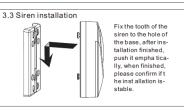
Receiving distance: ≥60m Volume: 110db@1m

### 3. Installation sketch









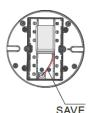
# 4. Technical specifications

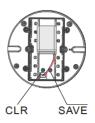
#### 4.1 Coding

Press save button and hold on, at the meantime to trigger the wireless device until there is alarm output on the BP-WISIR01-868 siren. There are max 60 wireless device can code to BP-WISIR01-868 siren, include the alarm panel, wireless detector, and remote. All the wireless device will trigger the siren when make alarming.



Press the SAVE and CLR button at the same time and hole on, then the blue led will light on for about 3s, then slow flash for 10 times, then fast flash to light on or light off. Finish delete coding.





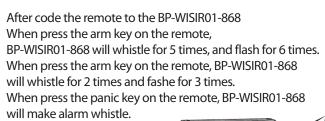
#### 4.3 The communication with alarm control panel

After the siren code to the alarm control panel succssfully. When the alarm control panel make alarm, the siren will whistle for two and half minute. If the alarm panel with the arm, disarm indication function. When arm, disarm on the remote, the siren BP-WISIR01-868 will whistle for 2 times and flash for 3 times.

#### 4.4 Communication with wireless detector

The siren BP-WISIR01-868 can work with wireless detector and remote alone. After the BP-WISIR01-868 code to the wireless detector and remote BP-WISIR01-868 will whistle when detector alarming or arm, disarm on the remote (Note: fuser want to set the wireless detector work with BP-WISIR01-868 directly, please code a remote to the siren to arm, disarm. There is no switch on the siren to arm, disarm).

7 8 9



Note: Press the home arm key on the remote will not trigger the BP-WISIR01-868.

